# D<sub>6</sub>R



Track-Type Tractor



| -  | -   |     |             | /I O D |
|----|-----|-----|-------------|--------|
| ⊢n | ain | Δ _ | XI.         | /LGP   |
|    | ym  | c – | $\Lambda L$ | Lui    |

 Engine Model
 Cat® C9 ACERT™

 Net Power − ISO 9249
 149 kW
 200 hp

#### Weights

| Operating V | Veight – XL  |
|-------------|--------------|
| Operating V | Veight – LGP |

#### **Features**

#### **Cab and Controls**

Comfort features, excellent visibility and low-effort controls help improve operator efficiency so they can stay focused and more productive on the job.

#### **Engine and Power Train**

The Cat<sup>®</sup> C9 engine with ACERT™ Technology provides optimal engine performance and reliability, is capable of meeting EPA Tier 3 and EU Stage IIIA emission levels.

#### **Undercarriage**

The Cat elevated sprocket design offers outstanding traction and balance. A variety of undercarriage configurations and components allow the machine to be matched to application needs.

#### **Integrated Electronic Solutions**

Grade control systems help improve operator efficiency and accuracy to help get more work done — on time and on budget. Flexibility is improved as well, allowing easy adjustments to specification changes on the job site. The Cat AccuGrade system and controls can be integrated from the factory for even greater system reliability.

#### **Serviceability and Support**

The D6R is designed with ease of serviceability in mind to help reduce your operating costs and keep the machine at work on the job site. And the D6R comes standard with the renowned service of the Cat dealer network. From preventive maintenance to outstanding parts and service support, Cat dealers excel at keeping you up and running.

#### **Contents**

| Cab and Controls                      | 3  |
|---------------------------------------|----|
| Engine                                | 4  |
| Power Train                           | 5  |
| Structures                            | 6  |
| Undercarriage                         | 7  |
| Work Tools                            | 8  |
| Integrated Electronic Solutions       | 9  |
| Serviceability                        | 10 |
| Total Customer Support                | 11 |
| D6R Track-Type Tractor Specifications | 12 |
| D6R Standard Equipment                | 16 |
| D6R Attachments                       | 17 |
| Notes                                 | 19 |



Caterpillar has been the world leader in Track-Type Tractors for more than a century. The D6R combines legendary Cat durability and reliability with proven technology designed to reduce emissions while improving your productivity and your bottom line. From rugged structures to fully integrated engine and power train systems, the D6R is a world-class tractor built to help you produce the highest quality work in a variety of applications.

## **Cab and Controls**

### Productivity, safety, comfort

#### **Operator Environment**

The D6R features a choice of an isolation-mounted, pressurized cab that reduces noise and vibration. Large, single pane windows offer good views all around the machine for maximum productivity and enhanced job site safety. The Comfort Series seat is offset by 15 degrees for better visibility. It features fully adjustable positioning and armrests to provide a comfortable platform when working on steep grades or slopes.

Gauges and warning lights on the in-dash instrument cluster are easy to read, even in direct sunlight. The Cat Monitoring System Display gives operators and service technicians easy access to operating and maintenance information. The system provides three levels of warning and system monitoring so the operator can stay informed and still concentrate on the job.

Heating and Air Conditioning vents evenly distribute airflow within the cab. The cab can also feature optional dual pane glass for extreme cold weather environments for further operator comfort.

#### **Dozer and Ripper Controls**

All D6R controls are ergonomically designed for low-effort and ease of operation. The dozer and ripper control levers feature pilot-operated hydraulics for added operator comfort and precise control. When the AccuGrade system is activated, the dozer is electro-hydraulically controlled. When the operator returns to manual control, the dozer is operated through the pilot hydraulic system.

#### **Throttle Rocker Switch**

With the touch of a finger, the rocker switch activates high or low idle. A decelerator pedal gives the operator full control of engine speed when the rocker switch is in the high idle position. Engine speed can also be easily set in any range between high and low idle by simultaneously using the decelerator pedal to set the desired speed and pressing the throttle switch in for three seconds.

#### **Steering and Transmission Control**

The operator uses a single handle control to perform all direction and gear selection. The tiller bar control allows the operator to work more precisely in close areas around structures, grade stakes and other machines. Differential Steering provides the finest modulation in the industry.

#### **Work Tool Lock-Out Switch**

The work tool lock-out valve prevents inadvertent operation of the hydraulic work tool attachments for added safety.











# **Engine**

## Power and reliability





Caterpillar is one of the world's leading engine manufacturers. Every component of a Cat® engine is carefully designed to maximize durability and reliability. Precise controls optimize power and fuel efficiency while reducing emissions. Modular design and advanced electronic diagnostics enhance the engine's serviceability.

#### **ACERT Technology**

The D6R features a Cat C9 engine with ACERT<sup>TM</sup> Technology. A series of Caterpillar innovations provide advanced electronic control, precision fuel delivery and refined air management, resulting in outstanding performance and lower emissions. To help customers work within expanding global regulatory requirements, the C9 engine with ACERT Technology can meet equivalent EPA Tier 3 and Stage IIIA emission levels.

#### **ATAAC**

The air-to-air aftercooler (ATAAC) – part of the advanced air management system – brings cool air to the engine. This increases life, reduces emissions, and helps maximize fuel efficiency.

#### **Fuel Delivery**

Multiple injection fuel delivery very precisely controls the combustion cycle. This lowers combustion chamber temperatures to reduce emissions and translates into more work output per unit of fuel. The Hydraulic Electronic Unit Injector (HEUI<sup>TM</sup>) fuel system controls injection pressure over the entire engine operating speed range for complete control over injection timing, duration, and pressure.

#### **Fractured Split Connecting Rods**

Design creates near-perfect joint alignment, maximizing rod bearing life. This, in combination with a high efficiency oil filter, ensures long engine life.

#### **Cat Advanced High Efficiency Oil Filter**

Advanced oil filters provide outstanding contamination control for a much cleaner running engine. The advanced filtration is accomplished without the shorter change intervals often required with other brands.

#### **Cooling System**

The all new cooling system includes engine radiator, Air-to-Air After Cooler (ATAAC), and hydraulic oil cooler. Engine radiator consists of two units of bar plate cooler, which are connected at the top with hose. The aluminum bar plate construction provides improved durability to debris plugging, abrasion and corrosion resistance.





## **Power Train**

## Powerful efficiency

The power shift transmission, unique Cat torque divider and differential steering are matched with the C9 engine to deliver outstanding power and reliability. The integrated system efficiently puts more power to the ground, utilizing more of the available horsepower, so you get more done with less.

#### **Differential Steering System**


Differential steering puts you on the leading edge of productivity by maintaining power to both tracks while turning. When one track speeds up, the other slows down an equal amount. Maneuverability – especially with large blade loads – is improved, as well as cycle times in some applications. Greater load capacity, power and speed control are possible in soft underfoot conditions on steep slopes because both tracks are powered during turns. A single tiller bar controls all directional and speed functions for ease of operation.

#### **Torque Divider**

A unique Cat torque divider sends 70 percent of engine torque through a converter and 30 percent through a direct drive shaft for greater driveline efficiency and higher torque multiplication. The D6R torque divider provides high reliability and low dynamic torque. Components are designed to absorb full engine power, and deliver an optimum combination of operator efficiency and driveline reliability.

#### **Planetary Power Shift Transmission**

The transmission includes three speeds forward and three speeds reverse, featuring thick, large diameter, high capacity, oil-cooled clutches. These clutches provide higher torque capacity and increase service life. The planetary power shift transmission has a proven, robust mechanical control system. Modular transmission and differential slide into rear case for servicing ease, even when a ripper is installed. An oil-to-water cooler provides maximum cooling capacity, and forced oil flow lubricates and cools clutch packs for maximum clutch life.





## **Structures**

## Rugged design for maximum service

The foundation of every Cat dozer is a rugged frame built to absorb high impact shock loads and twisting forces. A reinforced saddle, welded front cross-member and steel castings on the main case add to the overall strength.

The pivot shaft is bolted to the mainframe and connects to the rear roller frames to allow independent oscillation. The pivot shaft distributes impact loads through the case. This design eliminates alignment problems and the need for diagonal braces on the roller frames.

The pinned equalizer bar gives the roller frames the ability to oscillate up and down to better match ground contours for maximum traction and operator comfort. Bolted end pins offer longer life and reduce downtime with improved serviceability and reliability. A remote lubrication point in the engine compartment provides easy access to lubricate the center pin of the equalizer bar as part of scheduled maintenance practices.

Ground and implement shock loads are transferred to the mainframe to protect final drives, axles and steering components from harsh impacts for longer component life.

Modular power train components make it quick to remove and repair the transmission, final drives, steering differential or brakes.

Modular undercarriage components simplify service. Lifetime lubricated idlers and track/carrier rollers provide the ability to re-use internal components and rebuild or reshell components. This reduces owning and operating costs, and saves raw materials and natural resources.

## **Undercarriage**

### Proven productivity

Since its ground-breaking introduction in 1978, more than 100,000 Cat Track-Type Tractors have been sold with the elevated sprocket "high drive" undercarriage. This is a field-proven design that offers outstanding machine performance and longer component life.

The elevated sprocket design gives the operator excellent sight lines to the blade, sides and back of the machine. However, machine center of gravity remains low, offering excellent stability, balance and traction.

#### **Heavy Duty Undercarriage**

Standard Heavy Duty undercarriage components are designed for extended wear life in abrasive conditions and high impact applications like forestry, side-slopes, or working in rocky or uneven terrain. Heavy duty track is designed for enhanced penetration. The leading and trailing edges of each track shoe overlap the adjacent shoe to increase durability and component life.

#### SystemOne™ Undercarriage

Optional SystemOne undercarriage can help reduce total undercarriage owning and operating costs in many applications. SystemOne features lifetime sealed and lubricated cartridges to eliminate bushing turns, and sprockets require no replacement during the life of the chain designed to work and wear as a system.

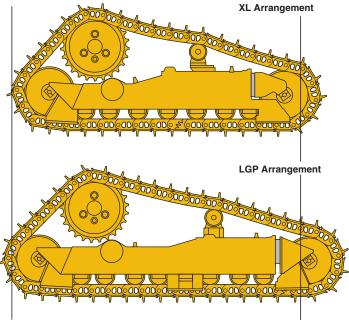
Two (2) Undercarriage Arrangements are available:

- XL arrangement More track to the front positions the tractors weight rearward, which increases traction and performance in grading applications.
- LGP arrangement Specifically designed to work in soft or wet conditions. Wide track shoes, long track frames, and a wider machine gauge increases ground contact area and reduces ground pressure for improved stability requiring flotation in swampy conditions.

#### **Track Shoes**

Moderate Service and Extreme Service track shoes are available for both Heavy Duty and SystemOne Undercarriage to help optimize the machine based on its most frequent applications.









## **Work Tools**

## Equipped for the job

#### **L-Shaped Push Arms**

L-shaped push arms bring the blade closer to the machine, providing excellent maneuverability, balance and blade penetration. The design provides solid lateral stability and better cylinder positions for constant pry-out independent of blade height.

#### **Load Sensing Hydraulics**

Field-proven, load-sensing, pilot controlled hydraulics respond to operating requirements by automatically and continually adjusting hydraulic power to maximize work tool efficiency.

#### **Cat Blades**

Blade designs feature a strong box-section design, made from steel with high tensile strength to stand up to the most severe applications. Heavy moldboard construction and hardened bolt-on cutting edges and end bits add strength and durability.

- Semi-Universal Blade designed for superior load retention and penetration in tightly packed materials.
- Straight Blade versatile blade, ideal for heavier materials.
- Angle Blade secured by outside-mounted push arms using a pinned connection that allows blade angling and tilting, left or right. Blade angle is changed manually and blade tilt is changed hydraulically.

#### **Multi-Shank Ripper**

The three-shank parallelogram style ripper is available with curved or straight ripper shanks. This ripper is an excellent tool for preparing hard-packed material before dozing operations.

#### **Rear Counterweight**

Optimize balance for backing up steep slopes or increasing performance in heavy dozing applications and if another rear attachment is not specified.

#### Winch

See your Cat dealer for available Winch options best suited to your applications.

# **Integrated Electronic Solutions**

Technology to reduce costs and improve productivity

#### **AccuGrade System for Track-Type Tractors**

The AccuGrade system automates blade control for improved grading accuracy and more cost effective operation. Sensors calculate precise blade slope and elevation, then automatically adjust the blade to maintain grade. Automated blade control improves efficiency by reaching grade faster and in fewer passes, reducing the need for traditional survey stakes or grade checkers.

#### AccuGrade™ Ready Option

AccuGrade systems and controls can be integrated from the factory, making system installation and setup quick and easy. Integration also provides greater system protection and reliability.

#### **AccuGrade Systems**

Three (3) systems are available to match the AccuGrade Ready Option integrated ex-factory selection. All calculate necessary blade adjustments to achieve grade, make automatic blade adjustments and calculate cut/fill requirements.


- LASER enables automatic blade control to execute 2D profiles and requires direct line of sight to a LASER transmitter. Field-proven and versatile, the dual laser system is ideal for fine grading of sites with flat, single or dual slope surfaces, such as industrial, commercial and residential building sites.
- Universal Total Station (UTS) is a high accuracy dynamic system to track a machine and monitor blade positioning. The UTS instrument continuously measures the target's position and transmits real-time positioning data to the operator via the in-cab display showing the exact position of the blade in relation to desired design.
- Global Satellite Navigation Control Systems are the best solution when a site involves contours, rather than single or dual slope planes. This technology uses Satellite Navigation to compare a blades position to a 3D computerized site plan and signals the operator, or automatically through the hydraulic system, to maneuver the blade to achieve the design.

#### **Product Link**

The optional Product Link\* system is a factory installed or easily retrofitted wireless system that simplifies equipment fleet tracking. Using satellite or cellular technology, it automatically reports key machine parameters such as location, machine hours, active and logged service codes and security alarms.

\* Product Link licensing not available in all areas.





# **Serviceability**

Stay up and running





Cat machines are designed with serviceability in mind. Modular components, easy access to regular service points and features that enable quicker diagnostics all add up to less maintenance time and more time on the job.

#### **Cat Monitoring System**

The D6R features a monitoring system that provides feedback to operators with easy-to-read gauges and warning lamps that allows the operator to concentrate on the job at hand.

With the use of a Cat Electronic Technician (ET), your Cat dealer can determine historical performance parameters of the machine.

The Cat Monitoring System is designed to:

- Reduce downtime
- Match software to unique application needs
- Provide feedback on machine performance events

#### Scheduled Oil Sampling (S•O•S<sup>SM</sup>) Analysis

Monitor machine health and identify key maintenance needs before they lead to downtime through Cat Scheduled Oil Sampling. Cat machines feature live sampling ports for the engine oil, power train hydraulics and coolant. Cat oil sampling offers accurate analysis using tests designed by Caterpillar for Cat products, as well as knowledgeable interpretation of the results.

#### **Built to be Rebuilt**

Major components on the D6R are built to be rebuilt, extending the useful life of the machine. Machine and component rebuilds save money, and offer a sustainability element by saving raw materials and natural resources. See your Cat dealer to learn more about rebuild options.





# **Total Customer Support**

Renowned dealer support

Only Cat machines come with the industry's best sales and service support – the Cat Dealer network. From helping you choose the right machine to ongoing support, your Cat dealer provides the best in sales and service. Manage your costs with preventive maintenance programs like Custom Track Service, Scheduled Oil Sampling (S•O•S<sup>SM</sup>) analysis, and guaranteed maintenance contracts. Stay productive with best-in-class parts availability. Your Cat dealer can even help with operator training to help you boost your profits.

And when it's time for replacement, your Cat dealer can help you save even more with Genuine Cat Remanufactured parts. Remanufactured power train and hydraulic components cost less, but come with the same warranty and reliability as new products. Talk with your Cat dealer to learn more about reducing waste and saving money through Cat Remanufacturing.

## **D6R Track-Type Tractor Specifications**

| Engine – XL/LGF            |           |                     |
|----------------------------|-----------|---------------------|
| Engine Model               | Cat® C9 A | CERTTM              |
| Rated Power at 1,850       | rpm       |                     |
| Gross Power –<br>ISO 14396 | 163 kW    | 219 hp              |
| Net Power –<br>ISO 9249    | 149 kW    | 200 hp              |
| Bore                       | 112 mm    | 4.4 in              |
| Stroke                     | 149 mm    | 5.9 in              |
| Displacement               | 8.8 L     | 537 in <sup>3</sup> |

- Net power advertised is the power available at the flywheel when engine is equipped with a fan, air cleaner, muffler and alternator.
- No deratings required up to 2286 m (7,500 ft) altitude, beyond 2286 m (7,500 ft) automatic derating occurs.
- Engine is capable to meet equivalent EPA Tier 3/EU Stage IIIA emission levels.

| Transmission |           |         |
|--------------|-----------|---------|
| 1.0 Forward  | 3.7 km/h  | 2.3 mph |
| 2.0 Forward  | 6.5 km/h  | 4.0 mph |
| 3.0 Forward  | 11.3 km/h | 7.0 mph |
| 1.0 Reverse  | 4.8 km/h  | 3.0 mph |
| 2.0 Reverse  | 8.3 km/h  | 5.1 mph |
| 3.0 Reverse  | 14.4 km/h | 8.9 mph |

| Service Refill Capacities  |         |          |  |
|----------------------------|---------|----------|--|
| Fuel Tank                  | 424 L   | 112 gal  |  |
| Cooling System             | 76.8 L  | 20.3 gal |  |
| Engine Crankcase           | 28 L    | 7.4 gal  |  |
| Power Train                | 145.7 L | 38.5 gal |  |
| Final Drives (each)        | 13.6 L  | 3.6 gal  |  |
| Roller Frames (each)       | 24.6 L  | 6.5 gal  |  |
| Pivot Shaft<br>Compartment | 5 L     | 1.3 gal  |  |
| Hydraulic Tank             | 51.5 L  | 13.6 gal |  |

| Weights                  |           |           |
|--------------------------|-----------|-----------|
| Operating Weight – XL SU | 20 080 kg | 44,270 lb |
| Operating Weight – XL A  | 20 257 kg | 44,660 lb |
| Operating Weight – LGP S | 21 715 kg | 47,874 lb |
| Shipping Weight – XL     | 17 012 kg | 37,505 lb |
| Shipping Weight –<br>LGP | 19 153 kg | 42,225 lb |

- Operating weight includes lubricants, coolant, full fuel tank, standard track, cab, hydraulic controls, drawbar and operator.
- Shipping weight includes lubricants, coolant, cab, hydraulic controls, standard track and 10 percent fuel.

| Undercarriage                            |                              |                       |
|--|------------------------------|-----------------------|
| Width of Shoe – XL                       | 560 mm                       | 22 in                 |
| Width of Shoe – LGP                      | 915 mm                       | 36.02 in              |
| Shoes/Side – XL                          | 41                           |                       |
| Shoes/Side – LGP                         | 45                           |                       |
| Grouser Height                           | 65 mm                        | 2.56 in               |
| Pitch                                    | 203 mm                       | 7.99 in               |
| Track Gauge – XL                         | 1880 mm                      | 74 in                 |
| Track Gauge – LGP                        | 2286 mm                      | 90 in                 |
| Track on Ground – XL                     | 2814 mm                      | 110.8 in              |
| Track on Ground –<br>LGP                 | 3245 mm                      | 127.8 in              |
| Ground Contact Area<br>(STD Track) – XL  | 3.15 m <sup>2</sup>          | 4,883 in <sup>2</sup> |
| Ground Contact Area<br>(STD Track) – LGP | 5.94 m <sup>2</sup>          | 9,207 in <sup>2</sup> |
| Ground Pressure – XL                     | 0.645 kg/<br>cm <sup>2</sup> | 9.1 psi               |
| Ground Pressure –<br>LGP                 | 0.366 kg/<br>cm <sup>2</sup> | 5.2 psi               |

• XL with SU blade, with no rear attachments unless otherwise specified.

| Hydraulic Controls – Pump    |           |                  |  |
|------------------------------|-----------|------------------|--|
| Pump Capacity at             | 6900 kPa  | 1,001 psi        |  |
| RPM at Rated<br>Engine Speed | 2,125 rpm |                  |  |
| Pump Output                  | 214 L/min | 56.5 gal/<br>min |  |
| Lift Cylinder Flow           | 190 L/min | 50.2 gal/<br>min |  |
| Tilt Cylinder Flow           | 80 L/min  | 21.1 gal/<br>min |  |
| Ripper Cylinder Flow         | 160 L/min | 42.3 gal/<br>min |  |

| Hydraulic Controls – |  |
|----------------------|--|
| Main Relief Valve    |  |

Pressure Setting 42 000 kPa 6,092 psi

#### Hydraulic Controls – Maximum Operating Pressure

| Bulldozer      | 19 300 kPa 2,799 psi |
|----------------|----------------------|
| Bulldozer Tilt | 19 300 kPa 2,799 psi |
| Tilt Cylinder  | 19 300 kPa 2,799 psi |
| Ripper (Lift)  | 19 300 kPa 2,799 psi |
| Ripper (Pitch) | 19 300 kPa 2,799 psi |
| Steering       | 40 000 kPa 5,802 psi |

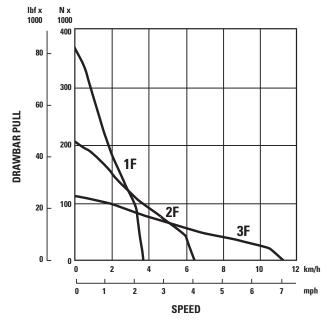
| Blades               |                     |                      |
|----------------------|---------------------|----------------------|
| SU-Blade Capacity    | 5.61 m <sup>3</sup> | 7.34 yd <sup>3</sup> |
| SU-Blade Width       | 3260 mm             | 10 ft 8 in           |
| A-Blade Capacity     | 3.93 m <sup>3</sup> | 5.14 yd <sup>3</sup> |
| A-Blade Width        | 4166 mm             | 13 ft 8 in           |
| LGP S-Blade Capacity | 3.70 m <sup>3</sup> | 4.84 yd³             |
| LGP S-Blade Width    | 4063 mm             | 13 ft 4 in           |

| D:                     |            |           |
|------------------------|------------|-----------|
| Ripper                 |            |           |
| Type                   | Fixed Para | llelogram |
| Number of Pockets      | 3          |           |
| Overall Beam Width     | 2202 mm    | 87 in     |
| Beam Cross Section     | 216 ×      | 8.5 ×     |
|                        | 254 mm     | 10 in     |
| Maximum Clearance      | 511 mm     | 20.1 in   |
| Raised (under tip,     |            |           |
| pinned in bottom hole) |            |           |
| Maximum Penetration    | 500 mm     | 19.7 in   |
| Maximum Penetration    | 6603 kg    | 14,557 lb |
| Force                  |            |           |
| Pryout Force           | 9134 kg    | 20,137 lb |
| Weight – with          | 1782 kg    | 3,932 lb  |
| Three Shanks           |            |           |
|                        |            |           |

| Standards |   |
|-----------|---|
| ROPS/FOPS | ROPS meets criteria<br>SAE J395, SAE 1040<br>MAY94, ISO 3471-1994/<br>FOPS meets ISO 3449-<br>1992 Level II |
| Brakes    | Brakes meet criterion<br>SAE J/ISO 10265<br>MAY98   |
| Cab       | Meets appropriate standards as listed below.  |

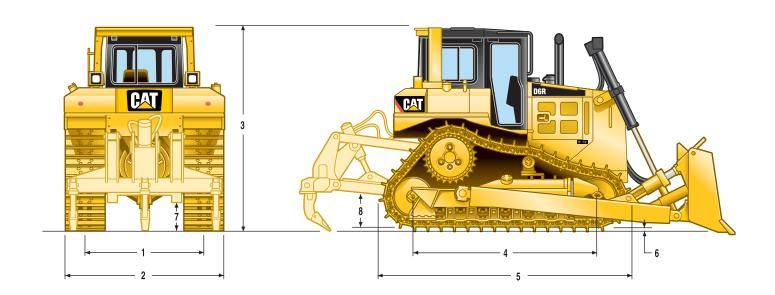
- The operator sound exposure Leq (equivalent sound pressure) measured according to the dynamic conditions in ISO 6396 is 79 dB(A) for a cab offered by Caterpillar when properly installed and maintained and with doors and windows closed when tested.
- Hearing protection may be needed when operating with an open operator station and cab (when not properly maintained or doors/windows open) for extended periods or in noisy environment.
- The exterior sound pressure level for a standard machine was measured according to the dynamic conditions in ISO 6395. On a machine equipped with a carrier roller, the sound level is 115 dB(A). On a machine without a carrier roller, the level is 114 dB(A).

## D6R XL/LGP Track-Type Tractor (EU Stage IIIA/U.S. EPA Tier 3 Equivalent)



## **D6R Track-Type Tractor Specifications**

#### **Dimensions**



|   | XL   | LGP  |
|---|--|--|
| 1 Track gauge   | 1880 mm (74 in)                              | 2286 mm (90 in)                              |
| 2 Width of tractor  |  |  |
| Over trunnions  | 2640 mm (103.9 in)                           | 3491 mm (137.4 in)                           |
| Without trunnions (standard track)                            | 2440 mm (96 in)                              | 3201 mm (126 in)                             |
| 3 Machine height from tip of grouser:                         |  |  |
| Stack   | 3143 mm (123.7 in)                           | 3193 mm (125.7 in)                           |
| ROPS  | 3195 mm (125.8 in)                           | 3245 mm (127.8 in)                           |
| 4 Length of track on ground <sup>(1)</sup>                    | 2814 mm (110.8 in)                           | 3245 mm (127.8 in)                           |
| 5 Length of basic tractor                                     | 3860 mm (152 in)                             | 4247 mm (167.2 in)                           |
| With following attachments add:                               |  |  |
| Drawbar   | 217 mm (8.5 in)                              | 251 mm (9.9 in)                              |
| Ripper Multi-Shank (tip at ground line)                       | 1403 mm (55.2 in)                            | _  |
| Winch   | 517 mm (20.4 in)                             | 397 mm (15.6 in)                             |
| S Blade   | _  | 1218 mm (48 in)                              |
| SU Blade  | 1472 mm (58 in)                              | _  |
| A Blade   | 1349 mm (53.1 in)                            | _  |
| 6 Height of grouser   | 65 mm (2.6 in)                               | 65 mm (2.6 in)                               |
| 7 Ground clearance  | 383 mm (15.1 in)                             | 433 mm (17 in)                               |
| Track pitch   | 203 mm (8 in)                                | 203 mm (8 in)                                |
| Number of shoes per side                                      | 41   | 45   |
| Number of rollers per side                                    | 7  | 8  |
| Standard shoe   | 560 mm (22 in)                               | 915 mm (36 in)                               |
| Ground contact area (standard track)                          | 3.15 m <sup>2</sup> (4,883 in <sup>2</sup> ) | 5.94 m <sup>2</sup> (9,207 in <sup>2</sup> ) |
| Ground pressure <sup>(2)</sup>                                | 0.645 kg/cm <sup>2</sup> (9.1 psi)           | 0.366 kg/cm <sup>2</sup> (5.2 psi)           |
| 8 Drawbar height (center of clevis from ground face of shoes) | 576 mm (22.68 in)                            | 576 mm (22.68 in)                            |

 $<sup>^{(1)}</sup>$ HD sealed and lubricated track. Add 48 mm (1.9 in) for XL and 22 mm (0.9 in) for LGP when fitted with SystemOne<sup>TM</sup> track.

 $<sup>\</sup>ensuremath{^{(2)}}XL$  with SU blade, with no rear attachments unless otherwise specified.

### **Bulldozer Specifications**

| Bulldozer Specifications   | S                  | SU                 | A                  |
|----------------------------|--------------------|--------------------|--------------------|
|                            | LGP                | XL                 | XL                 |
| Blade capacity (SAE J1265) | 3.70 m³ (4.84 yd³) | 5.61 m³ (7.34 yd³) | 3.93 m³ (5.14 yd³) |
| Width (over end bits)      | 4063 mm (160 in)   | 3260 mm (128.3 in) | 4166 mm (164 in)   |
| Height                     | 1101 mm (44 in)    | 1412 mm (56 in)    | 1155 mm (45 in)    |
| Digging depth              | 655 mm (26 in)     | 459 mm (18 in)     | 524 mm (21 in)     |
| Ground clearance           | 1083 mm (43 in)    | 1195 mm (47 in)    | 1205 mm (47 in)    |
| Maximum tilt               | 701 mm (28 in)     | 743 mm (29 in)     | 408 mm (16 in)     |
| Weight*                    | 2836 kg (6,252 lb) | 2973 kg (6,554 lb) | 3150 kg (6,945 lb) |

<sup>\*</sup>Includes push arms, blade, blade tilt cylinder(s), cutting edges and miscellaneous hardware components.

### **D6R Standard Equipment**

Standard equipment may vary. Consult your Cat dealer for details.

**ELECTRICAL** 

Alarm, backup

Alternator, 70-Amp, brushless Batteries, 2 maintenance free 12V

(24V system)

Converter, 12V, 10-Amp w/2 outlets

Connector, diagnostic

Lights, 4 (2 mounted on the lift cylinder facing forward, 2 mounted on the fuel tank

facing rearward) Electric start, 24V

Horn, forward warning

OPERATOR ENVIRONMENT

Air conditioner, under-hood

Armrest, adjustable

Cab, ROPS/FOPS Decelerator pedal

Differential steering control

Electronic Monitoring System (EMS) with coolant temperature, power train oil, hydraulic oil and fuel gauge, tachometer, and diagnostic functions

Foot pads, dash

Heater

Hydraulic controls, pilot operated with electronic deactivation switch

Mirror, rearview Radio ready

Seat, adjustable contour suspension Seatbelt, retractable, 76 mm (3 in)

Throttle switch, electronic

Wipers, two (2) speed

POWER TRAIN

Cat C9 (8.8 L) diesel

Aluminum bar plate radiator cooling system Air cleaner, precleaner with strata tube

dust ejector

Air filter with electronic service indicator

After-cooler, air to air (ATAAC)

Coolant, extended life

Fan, blower, direct drive

Final drives, 3-planet single reduction

planetary

Fuel priming pump, electric

Muffler with mitered stack

Parking brake Prescreener

Torque divider

Planetary transmission, mechanical power

shift 3F/3R speeds

Turbocharger, waste-gate

Water separator

UNDERCARRIAGE

Carrier rollers, lifetime lubricated

(XL and LGP)

Equalizer bar

Guards, end track guiding

Guards, center track guiding (LGP)

Idlers, lifetime lubricated

Rollers, lifetime lubricated track

Track roller frames, tubular

Track adjusters, hydraulic

Sprocket rim segments, replaceable

Track, HD S & L, moderate service

XL arrangement: 560 mm (22 in),

41-section

LGP arrangement: 915 mm (36 in),

45-section

OTHER STANDARD EQUIPMENT

Parts book - CD ROM

Operation and Maintenance Manual -

Paper

Engine enclosures, perforated

Front pull device

Guards, hinged bottom

Mounting, lift cylinder

Lift cylinder with lines, LH

Lift cylinder with lines, RH

Hood, perforated

Hydraulics, load sensing, dozer lift and tilt

Oil cooler, hydraulic

Product Link ready

Radiator doors, louvered, hinged,

fan blast deflector

Sampling ports

Engine oil

Power train oil

Hydraulic oil

Engine coolant

Tool box

Vandalism protection

Padlocks for battery compartment

and fuel drain valve

Padlock capable compartments

#### Weights are approximate.

|   | Additional Weigh |       |
|---|------------------|-------|
|   | kg               | lb    |
| ELECTRICAL  |                  |       |
| Alternator, 150-Amp                                   | -1               | -2    |
| Converter, 24V to 12V                                 | 2                | 4     |
| Lights, additional 2 fwd, ROPS mounted                | 17               | 36    |
| Lights, additional<br>2 fwd, lift cylinder<br>mounted | 6                | 12    |
| ELECTRONICS   |                  |       |
| Cat Product Link<br>PL321 – Satellite                 | 9                | 19    |
| Cat Product Link<br>PL522 – Cellular                  | 9                | 19    |
| GUARDS  |                  |       |
| Guard, heavy-duty crankcase                           | 164              | 362   |
| Guard, heavy-duty radiator grill                      | 44               | 96    |
| Guard, fuel tank,<br>without rear<br>attachment       | 151              | 333   |
| Guard, fuel tank, with rear attachment                | 158              | 348   |
| Screen, rear  | 65               | 143   |
| Striker bars, front, XL                               | 399              | 879   |
| Striker bars,<br>front, LGP                           | 460              | 1,014 |
| OPERATOR ENVIRO                                       | NMENT            |       |
| ROPS/FOPS canopy with vinyl seat                      | -358             | -789  |
| Air conditioner,<br>ROPS cab mounted                  | 114              | 251   |
| Seat, cloth,<br>air suspension                        | 4                | 9     |
| POWER TRAIN   |                  |       |
| Drains, ecology, power train                          | 3                | 6     |
| Grid, radiator core protector                         | 27               | 60    |
| Prescreener, raised                                   | -2               | -4    |
| Precleaner, turbine                                   | 13               | 28    |
| with screen   |                  |       |
|   | 61               | 134   |

|   | Addition   | al Weight        |
|---|------------|------------------|
|   | kg         | lb               |
| UNDERCARRIAGE                             |            |                  |
| Heavy-duty, sealed and                    | lubricat   | ed track         |
| 41-section XL track r                     | oller fran | ne               |
| 560 mm (22 in) ES                         | 150        | 331              |
| 610 mm (24 in) MS                         | 72         | 159              |
| 610 mm (24 in)<br>MS, TRAP-hole           | 20         | 44               |
| 45-section LGP track                      | roller fra | ame              |
| 914 mm (36 in) ES,<br>TRAP-hole, LGP      | 268        | 591              |
| 991 mm (39 in)<br>self-cleaning, LGP      | 24         | 53               |
| SystemOne <sup>TM</sup> track             |            |                  |
| 41-section XL track r                     | oller fran | ne               |
| 560 mm (22 in)<br>ES, XL                  | -1315      | -2,899           |
| 610 mm (24 in)<br>ES, XL                  | -1232      | -2,716           |
| 45-section LGP track                      | roller fra | ame              |
| 914 mm (36 in)<br>ES, LGP                 | 278        | 613              |
| Guards, track guiding,                    | HD S &     | L                |
| Guide, track,<br>moderate<br>service, XL  | 197        | 434              |
| Guide, track,<br>moderate<br>service, LGP | 196        | 432              |
| Guide, track, full length, XL             | 284        | 626              |
| Guide, track,<br>full length, LGP         | 242        | 534              |
| Guards, track guiding,                    | SystemC    | ne <sup>TM</sup> |
| Guide, track,<br>full length, XL          | 243        | 536              |
| Guide, track,<br>full length, LGP         | 275        | 606              |

|  | Additional Weigh |              |
|--|------------------|--------------|
|  | kg               | lb           |
| OTHER ATTACHME                             | NTS              |              |
| Rigid drawbar, long                        | 117              | 258          |
| Rear counterweight                         | 781              | 1,722        |
| Additional rear                            | 342              | 753          |
| counterweight slab                         |                  |              |
| Multi-shank ripper                         | 1848             | 4,074        |
| with 3 curved shanks                       |                  |              |
| Straight ripper                            | 192              | 423          |
| shanks, set of 3                           |                  |              |
| TECHNOLOGY PRO                             | DUCTS            |              |
| Installation,                              | 29               | 63           |
| AccuGrade®                                 | 2)               | 03           |
| ready, cab                                 |                  |              |
|  |                  |              |
| HYDRAULICS                                 | 11               | 22           |
| Hydraulics,<br>AccuGrade®, with            | 11               | 23           |
| rear attachments                           |                  |              |
| Hydraulics,                                | 11               | 24           |
| AccuGrade®,                                | 11               | 21           |
| without rear                               |                  |              |
| attachments                                |                  |              |
| Hydraulics,                                | 31               | 67           |
| rear ripper                                |                  |              |
| FEATURE PACKAGI                            | ES               |              |
| Cold Weather Package                       |                  | 181          |
| Includes: HD batter                        |                  | tarter       |
| 220V heater – engin                        |                  |              |
| diesel fuel, solid engi                    |                  |              |
| anti-freeze (-50° C/-                      | -58° F), e       | ther startin |
| aid, automatic.                            |                  |              |
| Cold Weather                               | 72               | 159          |
| Package, Extreme                           |                  |              |
| Includes: cab with d                       |                  |              |
| higher degree therm                        |                  |              |
| (engine, pivot shaft, hydraulics and final |                  | nt           |
|  | 934              | 2.050        |
| Waste Handling<br>Packages, XL and LGI     |                  | 2,059        |
| <del>-</del>                               |                  | Landad       |
| Includes: 95-Amp dalternator, ES cranko    |                  |              |
| HD radiator louvere                        |                  |              |
| and idler seal guard,                      |                  |              |
| with screen, thermal                       |                  |              |
| guards, chassis guar                       | ds and sea       | al           |
| Sweep Package                              | 381              | 840          |
|  | its (8) and      |              |

## **D6R Attachments**

#### Weights are approximate.

|                                    | Additional Weight |        |
|------------------------------------|-------------------|--------|
|                                    | kg                | lb     |
| FIELD INSTALLED                    | ATTACE            | HMENTS |
| Guard, clamshell, final drive, XL  | 128               | 281    |
| Guard, clamshell, final drive, LGP | 209               | 460    |
| Carrier roller kit                 | 114               | 251    |

| Individual Component Weight                    |      |       |  |
|--|------|-------|--|
|  | kg   | lb    |  |
| BULLDOZER                                      |      |       |  |
| Includes: tilt cylinder a brace, push-arms and | -    |       |  |
| Bulldozer Package,<br>XL, A                    | 1646 | 3,629 |  |
| Bulldozer Package,<br>XL, SU                   | 1168 | 2,575 |  |
| Bulldozer Package,<br>LGP                      | 1117 | 2,463 |  |
| BULLDOZER ATTACHMENTS                          |      |       |  |
| 6SLGP blade                                    | 1323 | 2,917 |  |
| 6SUXL blade                                    | 1291 | 2,846 |  |
| 6AXL blade                                     | 1177 | 2,595 |  |
| 6SUXL landfill blade with trash rack           | 1654 | 3,646 |  |
| 6SLGP landfill blade with trash rack           | 1442 | 3,179 |  |
| 6SUXL blade<br>with AccuGrade®<br>mounting     | 1502 | 3,311 |  |
| 6SLGP blade<br>with AccuGrade®<br>mounting     | 1530 | 3,373 |  |

## **D6R Track-Type Tractor**

For more complete information on Cat products, dealer services, and industry solutions, visit us on the web at **www.cat.com** 

© 2012 Caterpillar Inc. All rights reserved

Materials and specifications are subject to change without notice. Featured machines in photos may include additional equipment. See your Cat dealer for available options.

CAT, CATERPILLAR, SAFETY.CAT.COM, their respective logos, "Caterpillar Yellow" and the "Power Edge" trade dress, as well as corporate and product identity used herein, are trademarks of Caterpillar and may not be used without permission.

AEHQ6786 (09-2012)

